Results Presentation

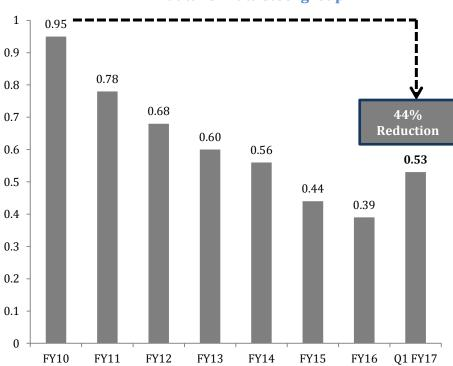
Financial Quarter ended 30th June 2016

September 12, 2016



Statements in this presentation describing the Company's performance may be "forward looking statements" within the meaning of applicable securities laws and regulations. Actual results may differ materially from those directly or indirectly expressed, inferred or implied. Important factors that could make a difference to the Company's operations include, among others, economic conditions affecting demand/supply and price conditions in the domestic and overseas markets in which the Company operates, changes in or due to the environment, Government regulations, laws, statutes, judicial pronouncements and/or other incidental factors.

Tata Steel Group is committed towards excellence in Health and Safety



LTIFR* data for Tata steel group

Ambition:

□ Committed to ensuring all Tata steel sites are sustainably fatality free

TATA STEEL

Deing the Benchmark in H&S in our industry

Achievements:

- Significant progress in fatality free ambition but ensuring alertness and drive remains
- □ Deploying management system to embed and sustain our improvement activities.
- Over-all group LTIFR stood at 0.53 for the quarter

Key Focus areas:

- □ Competence development programmes in H&S leadership completed for 300 senior leaders
- □ Prioritised strategic activity in contractor management, construction and onsite traffic
- □ Kalinganagar Plant start-up undertaken with systemic risk controls as used previously at Jamshedpur
- Health unique capability and provision with new challenges and opportunities in all regions

Focused on engaging with communities and improving quality of life

TATA STEEL



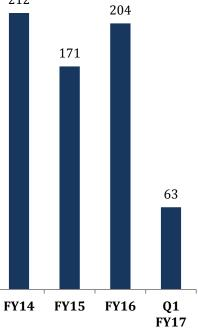


	ndia	CSR Sp
Primary health care services delivery to nearly 1,09,000 people in areas of operation through static and mobile clinics	Nearly 49,000 students of government schools in East Singhbhum and Seraikela-Kharsawan districts covered under the mid-day meal programme	212
A massive fogging activity carried out in Joda as a preventive measure to check Dengue. More than 55,000 people benefit from the activity	Drinking water project which will benefit 8,000 people in eight villages of Ramgarh DT. Daily 1000KT is supplied and 14Km of pipe lines setup	
Dedicated super specialty eye hospital ✓ 100-bedded super specialty Sankara Eye Hospital in ✓ To provide modern eye-care services to the people ✓ Funded entire construction & equipment cost of ₹	of Ganjam and nearby districts of Odisha	
	Europe	
The 35th Tata Steel Marquetteloop annual running event near IJmuiden attracted 1,000 children this summer	Tata Steel enabled 1,600 children in Port Talbot to attend a special event to teach them about safety	



A model car test track at Tata Steel's Academy in IJmuiden inspires young engineers and teaches the importance of light-weighting vehicles

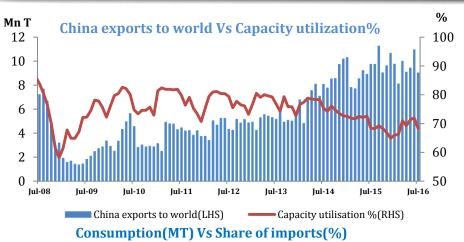
CSR Spend -India (₹Crs)

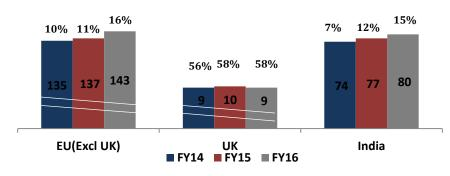






Global steel industry - Structural issues are being resolved

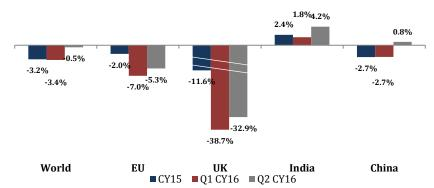




Shrinking global steel demand, overcapacity & increasing low priced exports by China continue to pose a threat to sustained revival in realisations

TATA STEEL

- Despite a rise in regulatory measures globally, China exports for Jan-June rose by 9%, with June recording second highest exports
- □ Global steel production after declining for 16 consecutive months stabilised in June.



Steel production trends

Source: WSA, Bloomberg

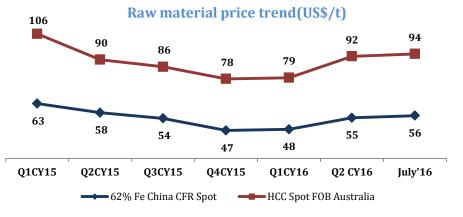
China underlying changes – Translating to better HRC realisations



China liquidity push boosted construction, infrastructure and commodities which coupled with restocking and frequent shutdowns during periods of national exposure aided recovery in steel realisations

TATA STEEL

- Spot HRC China FOB prices averaged US\$ 420/t, the highest level since Nov '14. Prices have since corrected and currently at around US\$ 390/t.
- □ Increasing trade measures globally led to widening gap between regional realisations



Source: Bloomberg, CRU, CSO, Steel first



- □ Group revenues of ₹26,406 crores on the back of improvement in realisations across geographies
 - □ Europe deliveries ex-Longs impacted by strategic volume reduction at UK
 - India deliveries stable
- □ Group EBITDA of ₹3,270 crores, up 21% on yoy and 65% on qoq
 - □ India EBITDA stable at ₹2,236 Crs
 - □ Europe moves from a loss in Q4 FY16 to EBITDA of ₹856 Crs
 - □ EBITDA/t increase across all geographies

D Commenced commercial operations at Tata Steel Kalinganagar 3MTPA plant

Divestment of Longs Products business in Europe completed.

Initiated discussions with strategic players in steel industry including Thyssenkrupp AG to explore feasibility of a potential JV for European business

Quarterly Financial Performance as per Ind-AS



₹ Crores	REAL	Group			India	1.1111.1111
	Q1 FY17	🥏 Q4 FY16	Q1FY16	Q1 FY17	Q4 FY16	Q1FY16
Deliveries(MT)	5.41	6.37	5.82	2.14	2.72	2.14
Turnover 7. 2	26,406	27,558	28,025	10,323	11,736	10,175
Raw material Cost	6,923	6,363	7,764	2,308	2,159	2,330
EBITDA	3,270	1,982	2,693	2,236	2,240	1,897
EBITDA/t	6,047 📴	3,111	4,626	10,455	8,242	8,850
PBET	1,080	-234	267	1,095	1,129	° 687
Exceptional items	(168)	(2,559)	(145)	(155)	(289)	<u>ຼ</u> ຳ
Profit/(loss) from discontinued operations and its disposal	(3,355)	(97)	(3339)	-	J. M	
РАТ	(3,183)	(3,320)	(317)	575	528	425
Other comprehensive income	350	533	(1,872)	638	(102)	(1,901)
Total comprehensive income	(2,833)	(2,787)	(2,189)	1,214	427	(1,476)
Basic EPS	(33.11)	(34.82)	(3.56)	5.63	4.85	4.08

* All figures on a continuing operations basis(excluding Longs Products Europe)

Quarterly Financial Performance- As per Ind-AS

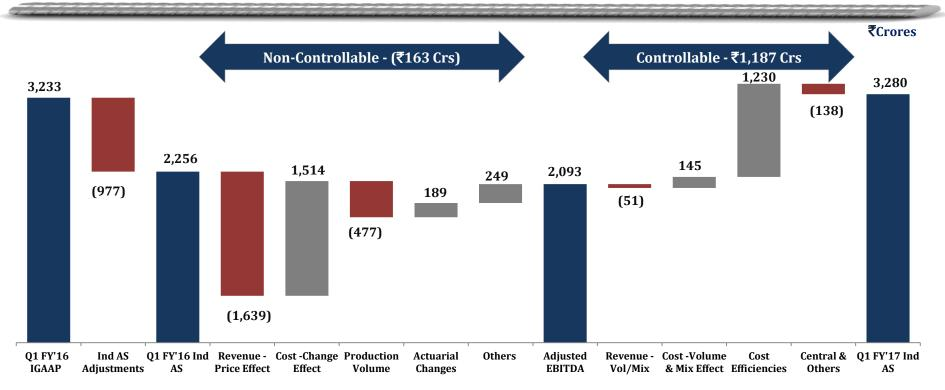




* All figures on a continuing operations basis(excluding Longs Products Europe)

Group EBITDA Bridge Q1 FY 2016 Vs Q1 FY 2017

TATA STEEL

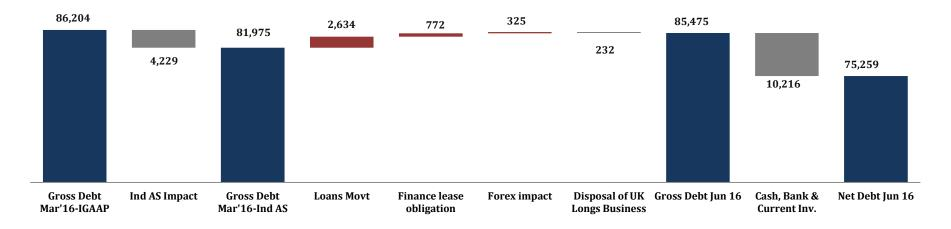


Note: Group EBITDA consists of EBITDA across four operating entities -TSI, TSE, NSH & TSTH

Debt movement in quarter ended 30th June'16

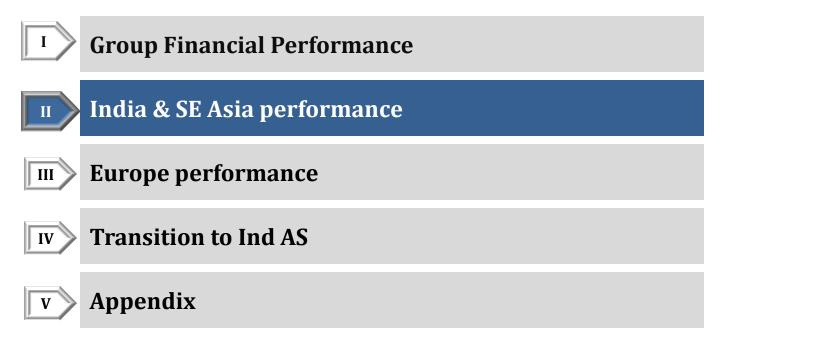


₹Crores



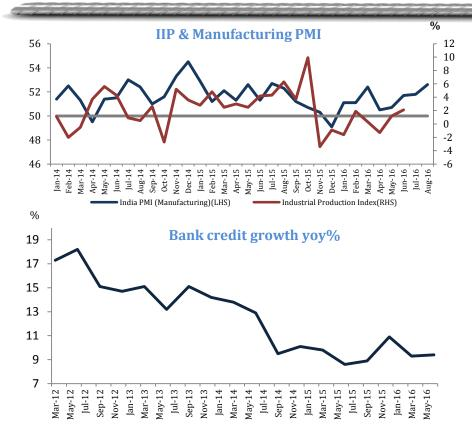
- □ Gross debt increased by ₹3,499 crores largely due to ₹2,442 crores of capex and increased finance lease obligation due to commencement of Kalinganagar steel plant
- □ Net debt increased by ₹4,171 crores
- □ Strong liquidity of ~ ₹17,200 crores including Cash & cash equivalent, current investments and undrawn credit lines



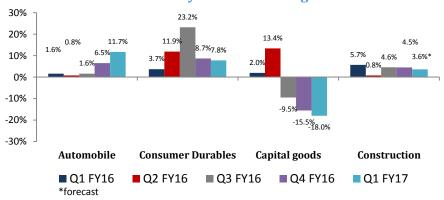


India business Environment continues to be subdued



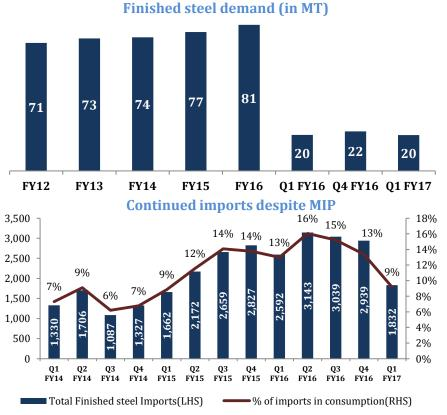


- □ Subdued business conditions and slow pace of rate transmission reflected in lower IIP and credit growth to commercial sector.
- □ Severe drought conditions in large parts of the country led to weak rural demand during the quarter.
- Growth in automotive sector was encouraging, while construction & capital goods sector continue to lag.



Growth in key steel consuming sectors

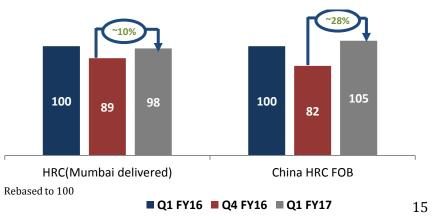
India market realisations recover but bogged down by lacklustre demand **TATA STEEL**



Source: JPC *Assumed September'16 sales to be average of July'16 and August'16 and normalized for the quarter

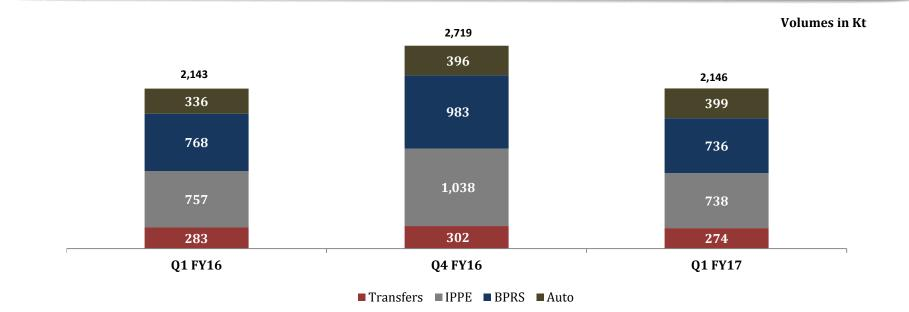
- □ Apparent finished steel consumption for Q1FY17 dropped by 0.3% yoy
- Domestic realisations recovered at relatively lower rates on subdued demand, increasing supply side pressures and continued imports from pre MIP contracts





Tata steel continues to focus on increasing enriched product mix





- □ Automotive witnessed 19% yoy growth and now accounts for 18.5% of overall sales
- **u** Super brand TISCON retail achieved a growth of 6% yoy and accounts for 16% of overall sales
- **D** Branded sales accounts for 34% of total deliveries in Q1 FY17

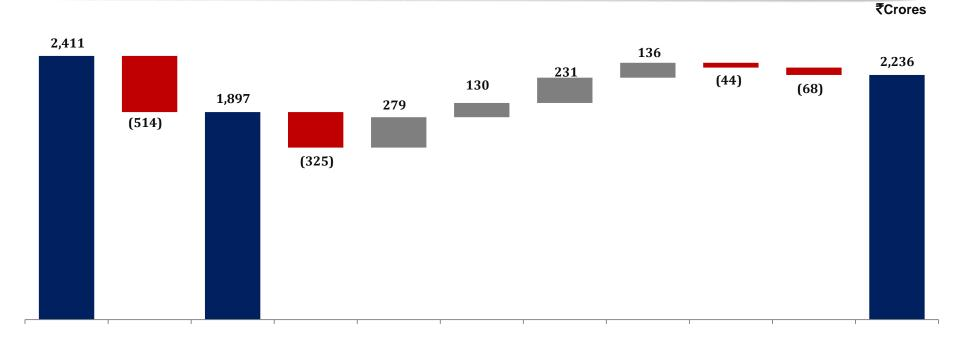
Portfolio of strong brands across verticals

TATA STEEL

A Charlest of the state of the		and the search and the second		and the second second
First branded Thermo Mechanically Treated (TMT) Rebar in the country	HIR SHEETS AND COILS Best-in-class Hot Rolled Sheets & Coils	Ready to use footings	Downstream service presently offers the Cut & Bend service that aims at providing customized rebar shapes	Flagship brand in the field of Galvanized Corrugated Sheets
CR Sheets and Coils Helps shape your dreams India's first branded Cold Rolled Steel	Steel doors for Individual House Builders that combine the strength of steel with the elegance of wood	Unique one stop steel based modular construction solution engineered for speed and perfection	Galvanised Plain Steel Sheet and Coils with superior corrosion resistance properties	District Aluminum alloy coated steel product
Wide range of wires to cater the needs of various industry segments	Branded Ferro Manganese with perfect composition weight and size	Branded Silico Manganese with guarantee of restricted carbon, sulphur and Phosphorus	Lightweight Hollow Steel Sections that ensure high durability	Commercial tubes mainly used for carrying liquids and low pressure gases
Products ranging from strips to bars, tubes, and welded blanks to advanced automotive steels	TISCON SUPERLINKS Ready made quality stirups	First branded readymade Stirrup manufactured through automatic sophisticated machines	Steel n Style Leading steel furniture brand of residential and office furniture	A bond of trust Superior quality Agricultural tools

EBITDA Bridge - Q1FY16 vs Q1FY17

TATA STEEL



Q1 FY16 **Bought Out** Ind AS Q1 FY16 Revenue Imported Other Vol/Mix Others Q1 FY17 Impr. IGAAP IND AS Coal Metaliks Savings Operational Impact cost



Key Highlights

- □ Largest operating Blast Furnace & LD converter in India
 - □ Higher operational efficiency
 - □ Lower coke rate and slag rate
- **u** Twin wagon tipplers
 - □ Faster turnaround time
- □ Energy efficient with 100% by-product gas-based power generation leading to reduction in carbon footprint
- Zero-effluent discharge

Targeted Segments

 Oil & gas, Ship building, Defense, Heavy engineering, Lifting & excavation, Boiler plates, Capital goods and high strength automotive grades.

Major Economies of scale

- □ Logistics advantage due to its proximity to the port
- □ Improved cost competitiveness with higher employee productivity and operating KPIs.

Driving high end products

• Capability to produce thicker, wider and high tensile strength steels with unique grades and tighter dimensional tolerances.

South East Asia business environment



TATA STEEL

- □ Business continues to be impacted by influx of low priced imports from China and volatile spreads
- Average spreads improved in line with international steel prices during the quarter, however corrected towards end of the quarter
- Thailand witnessed relatively stable domestic demand for steel on back drop of increased spending by Government on infrastructure Projects



Source: Platts, Nikkei PMI, Bloomberg

South East Asia Business Update



Nat Steel Holdings



- Deliveries ex-China stable
- □ Focus on downstream products & solutions, exports driven strategy and increase in spreads aided better margins
- **u** Wires business witnessing good traction with supportive pricing environment

Tata Steel Thailand



- Deliveries increased by 11% yoy with strong growth in sales of cut & bend rebars
- Optimization of input cost and effective management of spreads aided better margins, despite volatility
- □ Certified for ACRS license 10-16mm rebar for export to Australia/New Zealand

Business Outlook-India & South East Asia





Global steel realisations are expected to remain supportive with supply side restructuring gaining pace in China and inventory levels trending below the average levels before the start of peak construction period.



Indian steel demand to get support from government spending, pick up in investments in highways, railways, construction and strong growth by auto sector



Good monsoons, increase in disposable income due to pay commission hike and renewed capital infusion in Public sector banks to aid credit growth and ease liquidity pressures




Supply side pressure likely to cap realisations in domestic market and keep mill utilization levels under check.



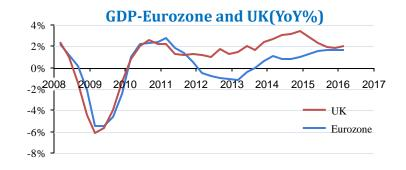
Steel demand in Singapore and Thailand is expected to maintain growth rate on the back of their infrastructure building exercise

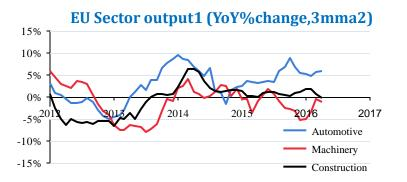
TATA STEEL



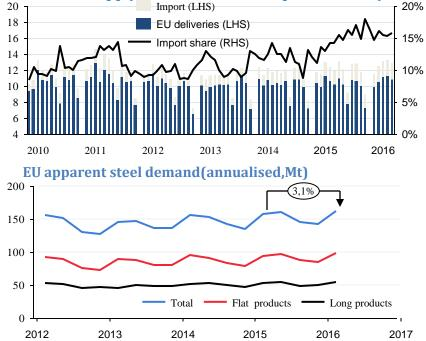
European market context in Q1 FY17







EU Market supply(Mn Tonnes and Import share %)



EU mills are not benefitting from demand growth in the EU market. Steel demand grew by 3.1% in Q1 2016, whilst deliveries by EU mills were down by -0.5mt compared to a rise of imports of +1.7mt

1. Realised output: gross value added by the sector to the economy, 2. 3mma: 3 month moving average Source: ONS. Eurostat. Eurofer

Improving offering to customers

TATA STEEL







Customer-focused developments:

- Differentiation strategy creating more robustness and delivering more value to customers
- European operations sold 8% more differentiated products in European sale mix in Q1 and highest percentage of differentiated product sales in June
- Investment in customers through new product development and manufacturing capability continues. Construction started of new slab caster in IJmuiden to boost sales of higher-strength steels, particularly for automotive customers
- Tata Steel's continuous attention to quality, differentiation and delivery recognised by a number of global customers in Q1, including in lifting and excavating
- Outperforming consistently for more than four years with one global automotive company has led to Tata Steel being considered as a supplier for all its new vehicles







Strategic decisions towards creating a sustainable European operations

Strategic efforts underway

- Parallel to the ongoing sale process for UK business, initiated discussions with strategic players including Thyssenkrupp AG to explore feasibility of a potential JV for European business.
- Initiated a sale process for the specialty steel business and the Hartlepool pipe mills(Other than 20-inch Tube mill) in UK employing total of ~2000 employees
- □ In discussions with stakeholders to find a sustainable solution to the BSPS

Completion of divestment of Long products Europe business

Strategic efforts progressed

TATA STEEL

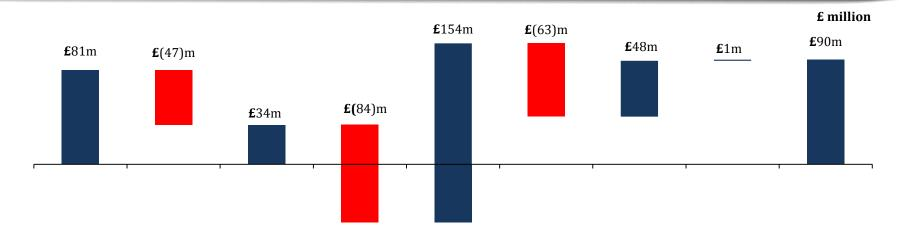
□ Implementation of benefit changes to BSPS and reduced the triennial valuation liability to £90 Mn as on 31st March'14.

□ Restructured tail-ended downstream facilities in UK

Continue to pursue operational improvement initiatives, enhance employee productivity , focus on high value added sales, and new product development.

EBITDA Bridge-Q1FY16 vs Q1FY17





3 Months toIND AS Impact3 Months toSelling resultCost changesProductionManufacturingCentral &3 Months toJune 2015June 2015-Ind-volumeOthersJune 2016-IGAAPAS

□ Increased imports into the EU depressed global steel selling prices and the Selling Result

- □ Lower input costs and performance improvement initiatives benefited Cost Changes
- □ A planned reduction in Production Volume in order to focus on higher-value sales
- □ Manufacturing improved due to cost savings following recent structuring announcements


* All figures on a continuing operations basis (excluding Long Products Europe)

Business Outlook









Ind-AS Impact Summary: Standalone Profit & Loss Statement



Key Impact Areas	Key Reasons		
Total income from operations	Grossed up for excise duty		
Employee benefit expenses	 Actuarial gains/losses now recognised in OCI Plan administration costs recognised in P&L rather than applied as increase to liability 		
Purchase of power	Recognition of long term power purchase agreements as finance lease		
Depreciation and Amortization expense	 Increase in assets due to fair valuation of property plant and equipment Recognition of long term power purchase agreements as finance lease Capitalisation of Kalinganagar steel plant Re-measurement of useful life of the asset wef 01.04.2016 		
Other expenses	Fair value changes of derivatives		
Finance cost	 Recognition of long term power purchase agreements as finance lease Reversal of expenses written off against securities premium and recognised as financing cost 		
Other income	Profit on sale of investments now routed through OCI instead of other income		
Tax expense	Deferred tax based on balance sheet approach instead of P&L approach		

Ind-AS Impact Summary: Consolidated Profit & Loss Statement



Key Impact Areas	Key Reasons	
Total Income from Operations	 Grossed up for excise duty Change in methodology of Joint Venture's accounting to 'equity method' 	
Purchase of finished, semi finished & other products	 Change in methodology of Joint Venture's accounting to 'equity method' Certain companies based on control definition now accounted as JV's 	
Raw materials consumed	 Change in methodology of Joint Venture's accounting to 'equity method' Certain companies based on control definition now accounted as JV's 	
Employee benefit expenses	 Plan administration costs recognised in P&L rather than applied as increase to liability Actuarial gains/losses now recognised in OCI 	
Purchase of power	Recognition of certain long term power purchase agreements as finance lease	
Freight and handling charges	 Joint ventures consolidation based on equity method of accounting Certain companies based on control definition now accounted as JV's 	
Tax expense	Deferred tax based on balance sheet approach instead of P&L approach	

Ind-AS Impact Summary: Consolidated Profit & Loss Statement--Contd



Key Impact Areas	Key Reasons
Depreciation	 Fair value up lift of certain Plant property and equipment at India Joint ventures consolidation based on equity method of accounting Certain companies based on control definition now accounted as JV's Recognition of certain long term power purchase agreements as finance lease Capitalisation of Kalinganagar steel plant and Re-measurement of useful life of the asset wef 01.04.2016
Finance cost	 Recognition of long term power purchase agreements as finance lease Reversal of expenses written off against securities premium and recognised as finance cost Joint ventures consolidation based on equity method of accounting
Other expenses	Change in methodology of Joint Venture's accounting to 'equity method'
Other income	Fair value changes of equity instruments recognised in OCI and change in JV accounting
Tax expense	Deferred tax based on balance sheet approach instead of P&L approach

TATA STEEL

Consolidation:

- □ JV's and associates are now accounted using 'equity method' instead of proportionate line by line method.
- **JCAPCPL**, TM Mining, TMILL are now accounted as JV's using equity method.

Other comprehensive Income:

- **Other long term quoted equity investments accounted at fair value.**
- **Changes in market value will be recorded in Other Comprehensive Income going forward.**
- □ Re-measurement gains/losses on actuarial valuation on post employment benefits and effect of foreign currency translation on consolidation routed through OCI

Segment Reporting:

□ The Segment reporting is now realigned on a geographical basis.





Group Financial Performance



India & SE Asia performance



Europe performance



Transition to Ind AS

Appendix

Standalone-QoQ Variations



₹ Crores	Q1 FY17	Q4 FY16	Key Reasons	
Gross sales	10,261	11,583	Lower deliveries partly offset by higher realisations	
Other operating income	62	153	Sequential quarter includes credit related to insurance	
Changes in inventories	(1,097)	663	Replenished inventories to normalized levels. coupled with ramp up at TSK	
Purchases of finished, semis & other products	265	224	Shut down resulted in increased external purchases	
Raw materials consumed	2,308	2,159	Increased production of hot metal particularly at TSK	
Employee benefits expenses	1,160	1,042	Salary revisions and its consequent impact on retiral provisions.	
Purchase of power	687	624	Increased consumption at TSK	
Freight and handling	764	814	Lower deliveries	
Depreciation and amortisation	703	743	Reduction due to re-measurement of useful life w.e.f 1 st April'16 partly offset by impact of TSK plant capitalisation	
Other expenses	2,812	2,875	Increased production of hot metal particularly at TSK	
Other income	106	135	Sequential quarter includes year end dividend income	
Finance cost	529	472	Interest on commencement of TSK	
Exceptional Items	155	289	Lower as previous quarter includes charge on account of ESS	
Тах	364	311	Higher deferred tax	
Other comprehensive income	638	(102)	Changes in market value of quoted investments now recorded at fair value	

Consolidated Results -QoQ Variations



₹ Crores	Q1 FY17	Q4 FY16	Key Reasons	
Gross sales	26,332	27,386	Lower volumes partly offset by higher realisations	
Other operating income	74	172	Sequential quarter includes credit related to insurance	
Changes in inventories	(1,890)	1,726	Increase at India. Increased production at South East Asia	
Purchases of finished, semis & other products	3,151	2,460	Shut down resulted in increase at India and Europe and increased production at SEA	
Raw materials consumed	6,923	6,363	Largely at India	
Employee benefits expenses	4,680	4,708	Increase mainly in India partly offset by decrease in Europe	
Purchase of power	1,220	1,147	Increased mainly in India due to TSK	
Freight and handling	1,693	1,781	Lower deliveries	
Depreciation and amortisation	1,242	1,354	Decrease primarily in India and Europe	
Other expenses	6,211	6,228	Lower maintenance expenses at Europe offset by higher costs at India	
Other income	137	123	Higher Interest income	
Finance cost	1,071	988	In India due to Kalinganagar steel plant capitalization and increase at Europe	
Exceptional Items	168	2,559	Sequential quarter includes write down of assets in TSMC, pension curtailment provisions in Europe , ESS provisions and impairments in UK strips business	
Тах	740	429	Higher profitability	
Other comprehensive income	350	533	FX translation gain and fair value of quoted investments partly offset by re-measurement losses on defined benefit plans	

* Above figures are of continuous operations

Contact



Investor enquiries :

Samita Shah Tel: +91 22 6665 7307 Email: <u>samita.shah@tatasteel.com</u>

Devang Shah Tel: +91 22 6665 0530 Email: <u>devang.shah@tatasteel.com</u>

Media enquiries:

Kulvin Suri Tel: +91 657 664 5512 / +91 92310 52397 Email: <u>kulvinsuri@tatasteel.com</u>

Rob Simpson Tel: +44 207 717 4404/ +44 7990 786531 Email: <u>rob.simpson@tatasteel.com</u>



TATA STEEL